Practical Information

TDA384/DIT391 Principles of Concurrent Programming

Nir Piterman and Gerardo Schneider

Chalmers University of Technology | University of Gothenburg SP1 2023/2024



UNIVERSITY OF GOTHENBURG



UNIVERSITY OF TECHNOLOGY





Canvas Room and Course Website

Make sure to regularly check the Canvas Room and Course Website:

Canvas Announcements, discussion forum, videos

https://chalmers.instructure.com/courses/25543

Website Lectures, labs, exams, ...

http://www.cse.chalmers.se/edu/course/TDA384_LP1

These should be your primary sources of information about the course.



Discussion Forum

Use the Canvas discussion forum for questions and discussions of general interest to the course:

https://chalmers.instructure.com/courses/25543/discussion_topics

The forum URL is of course linked from the course website.

Do not share solutions to labs on Canvas (or anywhere else) !!!





Lectures

- Check out TimeEdit.
- All lectures are given in HC2
 - Well done! You are here!

		Mon 15:15-17:0	Mon / Wed	Thu 08:00-09:4{	Fri 15:15-17:00
Week 35	28/8-1/9	28/8	28/8 13:15-15:00	31/8	1/9
Week 36	4-8/9	4/9		7/9	8/9
Week 37	11-15/9	11/9	13/9 08:00-09:45	5	
Week 38	18-22/9	18/9		21/9	22/9
Week 39	25-29/9	25/9			
Week 40	2-6/10	2/10			
Week 41	9-13/10	9/10			13/10
Week 42	16-20/10	16/10			20/10





Labs

- Mixing physical and online labs.
- Lab assistance requests
 - Create a Zoom meeting w.o. password
 - Put support requests on <u>Waglys</u>
 - Name for support request (limited to 20 chars):
 - Zoom meeting ID (not link)
 - Add Chalmers ID (if possible)
- Demo signup
 - A doodle with available slots will be posted on the appropriate lab page before each deadline
 - Create a Zoom meeting (w.o. password)
 - Register the day **before** the demos
 - Use group ID + Zoom meeting ID as name in the poll
 - Be on Zoom 5 minutes before your time and be ready to run the demo

The teaching team

- Lecturer/Examiner
- Nir Piterman
- Teaching assistants (TAs)
- William Hughes
- David Lidell
- Luca di Stefano
- Ghaith Abou Dan
- Ali Saaeddin















If you have questions

- Ask them during lectures and lab sessions.
- Post them on the <u>discussion forum</u>.
- Send an email to pcp-teachers@lists.chalmers.se (of personal nature)
- Book an appointment with the teacher or TAs (by email).

Protip: options 1 & 2 are quicker than options 3 & 4.





Student Representatives

Chalmers

• Not communicated yet

GU

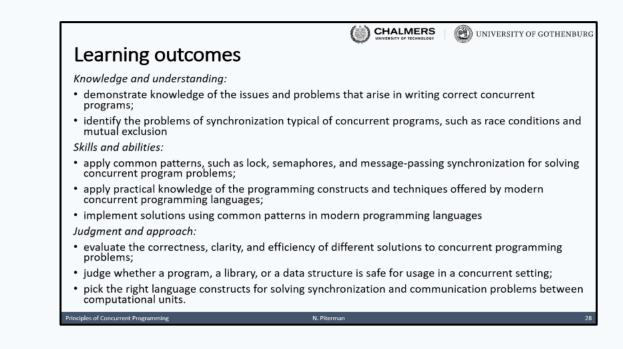
• You?





Main Learning Goals

- By the end of the course you should be able to
 - Understand the problems common to concurrent and parallel systems,
 - Demonstrate techniques and patterns to reason about and write correct and efficient concurrent programs,
 - Apply those techniques and patterns in modern programming languages.







Overview of the Course

- Introduction to concurrency.
- Part 1. Classic, shared-memory concurrency in Java:
 - java threads,
 - locks, semaphores, and monitors,
 - Fork/join parallelism.
- Part 2. Message-passing concurrency:
 - Erlang and the actor model.
- Part 3. lock-free programming:
 - lock-free programming.





- 1. Introduction to the course
- 2. Races, locks and semaphores
- 3. Models of concurrency and synchronization algorithms
- 4. Synchronization problems with semaphores
- 5. Monitors
- 6. Parallelizing computations
- 7. Introduction to functional programming in Erlang
- 8. Message-passing concurrency in Erlang
- 9. Synchronization problems with message-passing
- 10. Parallel linked lists
- 11. Lock-free programming
- 12. Verification of concurrent programs
- 13. Weak Memory Models



UNIVERSITY OF GOTHENBURG

- 12 lessons
- 2 Tutorials (Java and Erlang)
- Guest lecture?
- Revision
- Some lessons will take less/more time





Labs

There will be one preparation lab and three "real" labs – one for each part of the course:

- **1.** Trainspotting (Java)
- 2. A-mazed (Java)
- 3. CCHAT (Erlang)

Descriptions of the labs, deadlines, and rules are on the website

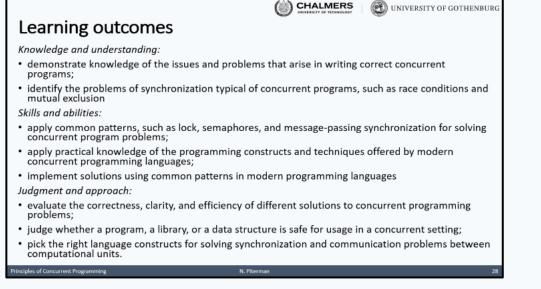
- Lab 0: Set up and register your group (2 students) in Fire
- Make sure to check the lab/room schedule on the website

Do not share solutions to labs on Canvas (or anywhere else) !!!

Tutorials

There will be 2 tutorials

- **1.** Java tutorial (Thursday ())
- 2. Erlang tutorial (Sep 22nd (









Knowledge and understanding:

- demonstrate knowledge of the issues and problems that arise in writing correct concurrent programs;
- identify the problems of synchronization typical of concurrent programs, such as race conditions and mutual exclusion

Skills and abilities:


- apply common patterns, such as lock, semaphores, and message-passing synchronization for solving concurrent program problems;
- apply practical knowledge of the programming constructs and techniques offered by modern concurrent programming languages;
- implement solutions using common patterns in modern programming languages

- evaluate the correctness, clarity, and efficiency of different solutions to concurrent programming problems;
- judge whether a program, a library, or a data structure is safe for usage in a concurrent setting;
- pick the right language constructs for solving synchronization and communication problems between computational units.

Knowledge and understanding:

- demonstrate knowledge of the issues and problems that arise in writing correct concurrent programs;
- Lesson 2 • identify the probl races mutual exclusion Lesson 3 Skills and abilities: more interleaving and races strong synchronization mechanisms – why? apply common pa concurrent progr Lesson 4, Lesson 5, Lesson 9 challenges and their solution apply practical kn Lesson 6, Lesson 10, Lesson 11 concurrent progra high costs of synchronization and how to mitigate them implement soluti Lesson 12 Judgment and appr checking correctness evaluate the corr Lesson 13 problems; races again • judge whether a program, a library, or a data structure is safe for usage in a concurrent setting;
- pick the right language constructs for solving synchronization and communication problems between computational units.

S UNIVERSITY OF GOTHENBURG







Knowledge and understanding:

- demonstrate knowledge of the issues and problems that arise in writing correct concurrent programs;
- identify the problems of synchronization typical of concurrent programs, such as race conditions and mutual exclusion •

Skills and abilities:

- apply common patterr Lesson 3 concurrent program pr
- apply practical knowle concurrent programm
- implement solutions u
- Judgment and approach

- Lesson 2
 - Races, critical sections
- - more interleaving and races
 - critical sections
- Lesson 4, Lesson 5, Lesson 9
 - challenges
- Lesson 13
 - races again
- evaluate the correctness, clarity, and efficiency of different solutions to concurrent programming problems;
- judge whether a program, a library, or a data structure is safe for usage in a concurrent setting;
- pick the right language constructs for solving synchronization and communication problems between computational units.





Knowledge and understanding:

- demonstrate knowledge of the issues and problems that arise in writing correct concurrent programs;
- identify the problems of synchronization typical of concurrent programs, such as race conditions and mutual exclusion

Skills and abilities:

- apply common patterns, such as lock, semaphores, and message-passing synchronization for solving concurrent program problems;
- apply practical knowled concurrent programmi
- implement solutions u *Judgment and approach:*
- evaluate the correctne problems;
- judge whether a progra
- pick the right language
 computational units.

- Lesson 2, Lesson 3, Lesson 5
 - locks, semaphores, monitors
- Lesson 4, Lesson 5, Lesson 9
 - challenges and their solution
- Lesson 7, Lesson 9
 - message passing synchronization
- Lesson 6, Lesson 10, Lesson 11
 - high costs of synchronization and how to mitigate them
- Labs

Knowledge and understanding:

- demonstrate knowled
 Lesson 2, Lesson 3 programs;
- identify the problems mutual exclusion

Skills and abilities:

- - locks, semaphores, monitors
- Lesson 4, Lesson 5, Lesson 9
 - challenges and their solution
- Lesson 6, Lesson 10, Lesson 11
 - high costs of synchronization and how to mitigate them •
- apply common patter Labs concurrent program problems,
- apply practical knowledge of the programming constructs and techniques offered by modern concurrent programming languages;
- implement solutions using common patterns in modern programming languages

- evaluate the correctness, clarity, and efficiency of different solutions to concurrent programming problems;
- judge whether a program, a library, or a data structure is safe for usage in a concurrent setting;
- pick the right language constructs for solving synchronization and communication problems between computational units.



Knowledge and understanding:

- demonstrate knowled
 Lesson 2, Lesson 3 programs;
- identify the problems mutual exclusion

Skills and abilities:

 apply common patter
 Lesson 12 concurrent program p

- - representation of concurrent programs
- Lesson 4, Lesson 5, Lesson 9
 - identify problems
- Lesson 6, Lesson 10, Lesson 11
 - work on efficiency
 - - Verification
- apply practical knowle Labs

concurrent programming languages;

• implement solutions using common patterns in modern programming languages

- evaluate the correctness, clarity, and efficiency of different solutions to concurrent programming problems;
- judge whether a program, a library, or a data structure is safe for usage in a concurrent setting;
- pick the right language constructs for solving synchronization and communication problems between computational units.







Knowledge and understanding:

- demonstrate knowledge of the issues and problems that arise in writing correct concurrent programs;
- identify the problems of synchronization typical of concurrent programs, such as race conditions and
- Identify the problems mutual exclusion

Skills and abilities:

- apply common patter concurrent program r
- apply practical knowl concurrent programn
- implement solutions

- Lesson 2, Lesson 3
 - different constructs of synchronization
 - Lesson 4, Lesson 5, Lesson 9
 - patterns and applications of solutions
 - Lesson 7, Lesson 8
 - message-passing concurrency
 - Lesson 10, Lesson 11
 - alternative approaches to synchronization
- evaluate the correctness, clarity, and efficiency of different solutions to concurrent programming problems;
- judge whether a program, a library, or a data structure is safe for usage in a concurrent setting;
- pick the right language constructs for solving synchronization and communication problems between computational units.

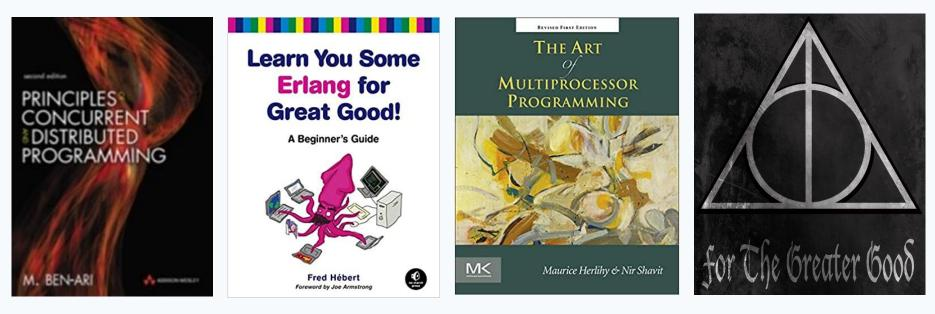




Slides and Reading Material

Lecture slides: will be <u>on the website</u>.

- Books:
- Ben-Ari: Principles of concurrent and distributed programming, 2nd edition.
- Hébert: Learn you some Erlang for great good (free online),
- Herlihy & Shavit: The art of multiprocessor programming







Exam

- Open-book exam:
 - max. 2 textbooks,
 - max. 4 two-sided A4 sheets of notes (printed or handwritten),
 - an English dictionary.
- All topics in the lectures can be examined (except guest lectures).
- See exams of previous years for examples (<u>on the website</u>).
- Exam dates:
 - 25 October 2023
 - ?? March 2024, 22 August 2024 (re-exam)
- Check the website for updates!
- Exam grading: <u>see the course website</u>.





Computing Resources

- Install Java and Erlang/OTP on your computers.
- Try out the examples presented in class; the complete examples will be available <u>on the website</u> for each lecture.
- Lab 1 (Trainspotting) requires a simulator, which runs on the lab computers (Unix/Linux workstations).
- See the course website for <u>instructions</u> on how to
 - use the lab computers, and
 - set up Java & Erlang/OTP on your own computers.





There's a lab on Thursday – What's the point of that?

- Complete the setup assignment!
- Create the groups!
- Setup the train system!
- Start playing with it with sequential programs:
 - Have only one train.
 - Start and stop.
 - Check distances and speeds.
 - When is a train on a switch?
 - Make plans.





Erlang, Erlang, Erlang, ...

- Start early!
- Install the Erlang environment.
- Start the online tutorial.
- Attend the Erlang Tutorial!
- Especially if never done functional programming before.
- Compared to previous years:
 - Swapped labs 2 and 3 more time to learn Erlang
 - First lab support on the Friday after demo of lab 2





Course Evaluation

- Please remember to fill in the course evaluation ("kursvärdering") when the time comes!
 - Important feedback for us
 - To know what can be improved as well as what is working well





Changes this year

- Extend Introductory Lecture
- Course slides with no animation for notes
- Introduce learning outcomes of lessons
- Discuss more labs
- Reorganize lessons so that Erlang can be moved to the end
- Reduce coding in exam





© 2016–2019 Carlo A. Furia, Sandro Stucki



Except where otherwise noted, this work is licensed under the Creative Commons Attribution-ShareAlike 4.0 International License. To view a copy of this license, visit http://creativecommons.org/licenses/by-sa/4.0/.